DALI 2 PIR Motion Sensor

624834 Czujnik PIR HYT DALI-2 HIR23/D2 IoT 624995 Czujnik PIR HYT DALI-2 HIR23/D2/W IoT 625268 Czujnik PIR HB HYT DALI-2 HIR23/D2/H IoT



Product Description

HIR23/D2 stand-alone PIR & daylight sensors have been certified as DALI-2 input device with main purpose to incorporate into DALI-2 application controller/master. It is ideal for typical indoor applications such as office, classroom, healthcare and other commercial areas.







HIR23/D2

HIR23/D2/H

HIR23/D2/W

Hardware Features



2-in-1: PIR motion sensor + Daylight sensor



IP20/IP65 ceiling/surface mount box available as accessory



Warious PIR lens and blind inserts options



User-friendly design for installation



High bay version available (up to 15 m in height)



5-year warranty



Compliant to standard IEC 62386 101,103,303,304





Technical Specifications

Sensor Data					
Sensor Model	PIR detection				
HIR23/D2	Installation Height : 6m Detection Range(Ø) :9m				
HIR23/D2/W	Installation Height : 6m Detection Range(Ø) :18m				
HIR23/D2/H	Installation height: 15m (forklift) 12m (person) Detection range (Ø): 24m				
Lux reading range	< 1000 lux				
Detection angle	360°				

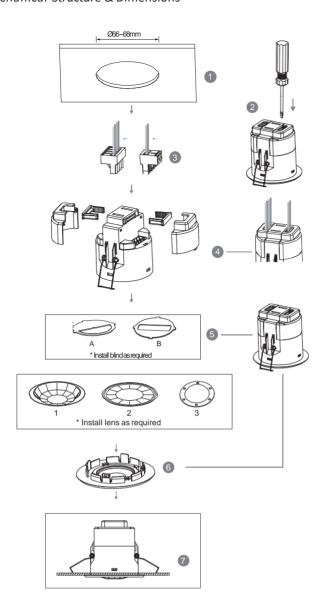
Input & Output Characteristics				
Operating voltage	9.5~22.5VDC			
Consumption DALI BUS current	Max. 10 mA(no LED) Max. 12 mA(with LED)			
Identify device	Red LED flashes 15S			
Warming-up	5s			

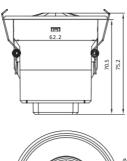
Safety & EMC	
EMC standard (EMC)	EN55015, EN61000, EN61547
DALI	IEC60386-101, 103, 303, 304
RED	EN300328, EN301489-1/-17
Certification	CE , REACH, UKCA, RCM, ROHS
Certification	compliance

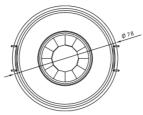
Environment				
Operation temperature	Ta: -20°C ~ +50°C			
IP rating	IP20			

st For more details of detection range, please refer to "detection pattern" section.

Mechanical Structure & Dimensions



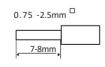




- Ceiling (drill hole Ø 66~68mm)
- 2. Carefully prise off the cable clamps.
- Make connections to the pluggable terminal blocks.
- Insert plug connectors and secure using the provided cable clamps, then clip terminal covers to the base.
- 5. Fit detection blind (if required) and desired lens.
- 6. Clip fascia to body.
- 7. Bend back springs and insert into ceiling.

Wire Preparation

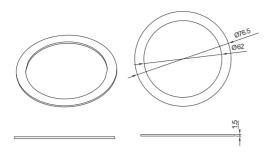




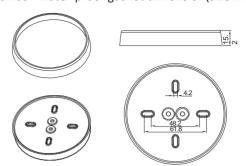
Pluggable screw terminal. It is recommended to make connections to the terminal before fitting to the sensor.

Subject to change without notice. Edition: 08 Aug. 2022 Ver. A0 Page 2/7

Small silicon water-proof gasket dimension(size:mm)



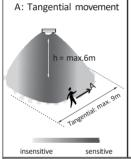
Big silicon water-proof gasket dimension(size:mm)

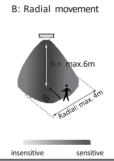


Detection Pattern & Optional Accessories

1. HIR23/D2 (Low-bay)

HIR23/D2: Low-bay flat lens detection pattern for single person @ Ta = 20°C (Recommended ceiling mount installation height 2.5m-6m)





Mount height	Tangential (A)	Radial (B)		
2.5m	max 50m² (Ø = 8m)	max 13m² (Ø = 4m)		
3m	max 64m² (Ø = 9m)	max 13m² (Ø = 4m)		
4m	max 38m² (Ø = 7m)	max 13m² (Ø = 4m)		
5m	max 38m² (Ø = 7m)	max 13m² (Ø = 4m)		
6m	max 38m² (Ø = 7m)	max 13m² (Ø = 4m)		

Optional Accessory —Ceiling/Surface Mount Box: HA03













Optional Accessory —Blind Insert for Blocking Certain Detection Angles







Blind Option 2 --- 180 Detection

Subject to change without notice. Edition: 08 Aug. 2022

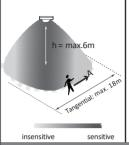
3. HIR23/D2/W (Wide range Low-bay)

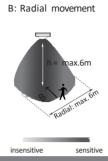


<u>HIR23/D2/W:</u> Low-bay convex lens detection pattern for <u>single person</u> @ Ta = 20°C

(Recommended ceiling mount installation height 2.5m-6m)

A: Tangential movement



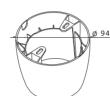


Mount height 2.5 m		Tangential (A)	Radial (B)		
		max 254m² (Ø = 18m)	max $28m^2 (Ø = 6m)$		
3m		max 254m² (Ø = 18m)	max 28m² (Ø = 6m)		
	4m	max 154m² (Ø = 14m)	max 28m² (Ø = 6m)		
5m		max 113m² (Ø = 12m)	max 28m² (Ø = 6m)		
	6m	max 79m² (Ø = 10m)	max 13m² (Ø = 4m)		

Optional Accessory —Ceiling/Surface Mount Box: HA03













Subject to change without notice.

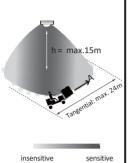
4. HIR23/D2/H (High-bay)



HIR23/D2/H: High-bay lens detection pattern for forklift @ Ta = 20°C

(Recommended ceiling mount installation height 10m-15m)







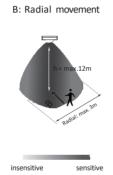
	Mount height	Tangential (A)	Radial (B)		
	Widdit Height	12.182.11.12. (1.17	(5)		
10m		max 380m² (Ø = 22m)	max 201m² (Ø = 16m)		
	11m	max 452m² (Ø = 24m)	max 201m² (Ø = 16m)		
12m 13m 14m 15m		max 452m² (Ø = 24m)	max 201m² (Ø = 16m)		
		max 452m² (Ø = 24m)	max 177m² (Ø = 15m)		
		max 452m² (Ø = 24m)	max 133m² (Ø = 13m)		
		max 452 m² (Ø = 24m)	max 113m² (Ø = 12m)		



HIR23/D2/H: High-bay lens detection pattern for single person @ Ta = 20°C

(Recommended ceiling mount installation height 2.5m-12m)



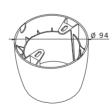


Mount height	Tangential (A)	Radial (B)	
2.5m	max 50m² (Ø = 8m)	$\max 7m^2 (\emptyset = 3m)$	
6m	max 104m² (Ø = 11.5m)	max $7m^2$ (Ø = 3m) max $7m^2$ (Ø = 3m)	
8m	max 154m² (Ø = 14m)		
10m	max 227m² (Ø = 17m)	max 7m² (Ø = 3m)	
11m	max 269m² (Ø = 18.5m)	max 7m² (Ø = 3m)	
12 m	max 314m² (Ø = 20m)	max 7m² (Ø = 3m)	

Optional Accessory —Ceiling/Surface Mount Box: HA03

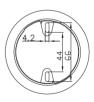






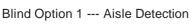






Optional Accessory —Blind Insert for Blocking Certain Detection Angles









Blind Option 2 --- 180 Detection

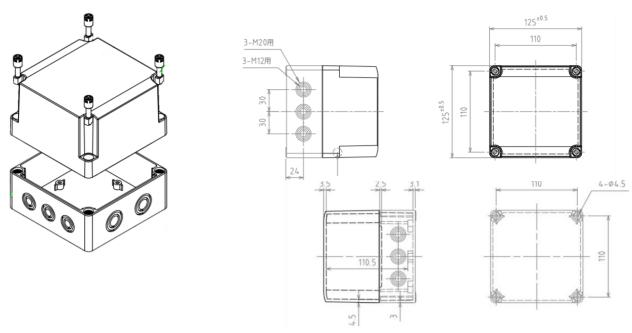
Subject to change without notice.

Edition: 08 Aug. 2022

Ver. A0

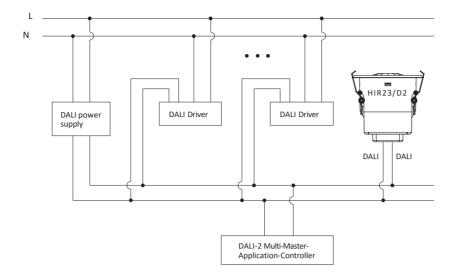
Page 5/7

Valid Range



Manufac turer's	Dimensions		Internal dimensions			Color	Weight	
code	S	W	G	S	w	g	Color	[g]
SPCM13 1313G	125	125	125	114.5	110.5	90	RAL7035	401

Subject to change without notice. Edition: 08 Aug. 2022 Ver. A0 Page 6/7



Note: HIR23/D2 has been used as DALI-2 input device to only report DALI instance(light sensor instance and motion sensor instance) to DALI-2 application controller, who is the "main brain" to process the data communication between input devices and the control gear and assign different function.

For more information, please contact iot@lenalighting.pl

Edition: 08 Aug. 2022